Psoriatic Arthritis: Disease State





Burden of Disease, Treatment Goals, and Guideline Overview

Objectives



- To understand the total burden of disease of PsA, comorbidities associated with PsA, and risk of cardiovascular events
- To understand the functional, emotional, social, and economic impact of PsA
- To understand the QoL in patients with PsA
- To understand the treatment goals

Table of Contents



Total burden of disease of PsA

Comorbidities

Risk of Cardiovascular Events

Impact of PsA and QoL

Economic Impact

Outcomes and Expectations

Treatment Guidelines

Unmet Treatment Needs

Conclusion

PsA=Psoriatic Arthritis; QoL=Quality of Life.

Burden of Disease of PsA

The burden of PsA can negatively impact patients' wellbeing across all disease domains¹



Psoriasis

Negatively impact the patients' QoL and has been associated with mental illness, metabolic syndrome, and a variety of skin cancers²



Enthesitis

Associated with greater disease activity, poor functional status, more pain and fatigue, and greater disability³



Dactylitis

Associated with psychological distress, functional disability, and infections4



Nail changes

Patients can suffer from significant irreversible joint damage, subsequent disability, and limitation of physical function over time⁵




and/or axial)

PsA=Psoriatic Arthritis.


1. Coates LC, et al. Health Qual Life Outcomes. 2020;18(1):173. 2. Nair PA, Badri T. In: StatPearls [Internet]. Treasure Island, FL: StatPearls Publishing; 2022. https://www.ncbi.nlm.nih.gov/books/NBK448194/ (Accessed July 11, 2022). 3. Bagel J, Schwartzman S. Am J Clin Dermatol. 2018;19(6):839-852. 4. Muneer H, Masood S. Psoriasis of the Nails. In: StatPearls [Internet]. Treasure Island, FL: StatPearls Publishing; 2023. https://www.ncbi.nlm.nih.gov/books/NBK559260/ (Accessed September 05, 2023), 5, van der Heijde D, et al. Arthritis Res Ther. 2020;22(1):18.

Prevalence of Comorbidities in Patients With PsA

In patients with PsA, the prevalence and impact of medical comorbidities were very high^{1,2}



72% of PsA patients experience at least one comorbidity¹



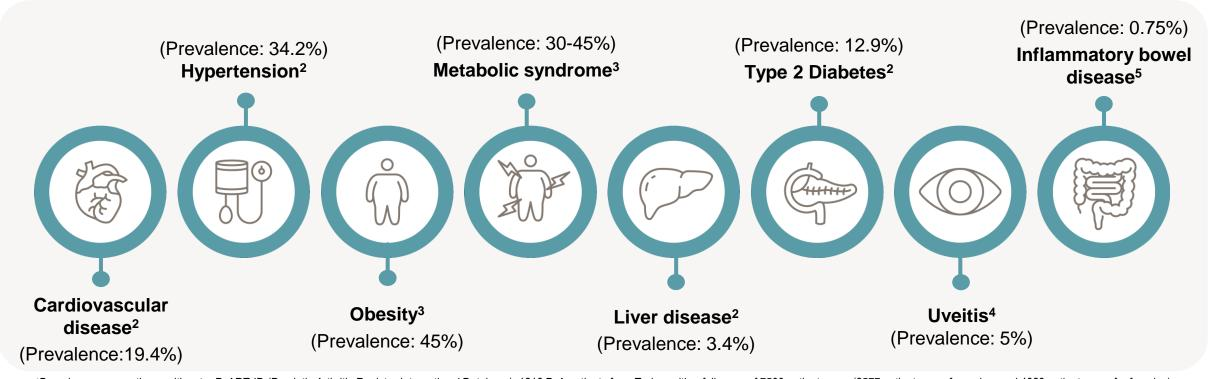
42% of PsA patients have 3 or more comorbidities²

PsA=Psoriatic Arthritis.

^{1.} Lubrano E, et al. Rheumatol Ther. 2020;7(4):825-836. 2. Husted JA, et al. J Rheumatol. 2013;40(8):1349-1356.

Comorbidities Associated With PsA

- In the pre-pandemic period, standard mortality ratio for PsA versus general population was 0.95 (0.61-1.49)^{1a}
- The crude mortality rate in PsA increased twofold during the pandemic (pre-pandemic crude mortality rate: 5.07 vs. 10.76 during the pandemic)^{1a}

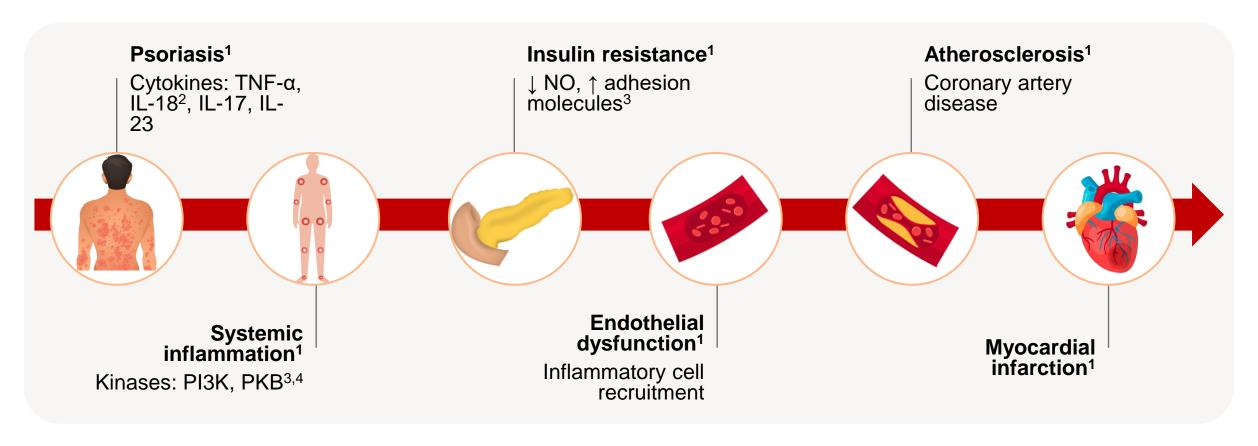


^aBased on a prospective, multicenter PsART-ID (Psoriatic Arthritis Registry-International Database), 1216 PsA patients from Turkey with a follow up of 7500 patient years (2577 patients-year for males, and 4923 patients-year for females). PsA=Psoriatic Arthritis.

^{1.} Erden A, et al. Clin Rheumatol. 2023;42(2):385-390. 2. Gupta S, et al. Rheumatol Int. 2021;41(2):275-284. 3. Klingberg E, et al. Arthritis Res Ther. 2019;21(1):17. 4. De Vicente Delmás A, et al. RMD Open. 2023;9(1):e002781. 5. Charlton R, et al. Ann Rheum Dis. 2018;77:277-280.

Risk of Cardiovascular Events

The "psoriatic march" describes the association from psoriasis to cardiovascular disease¹

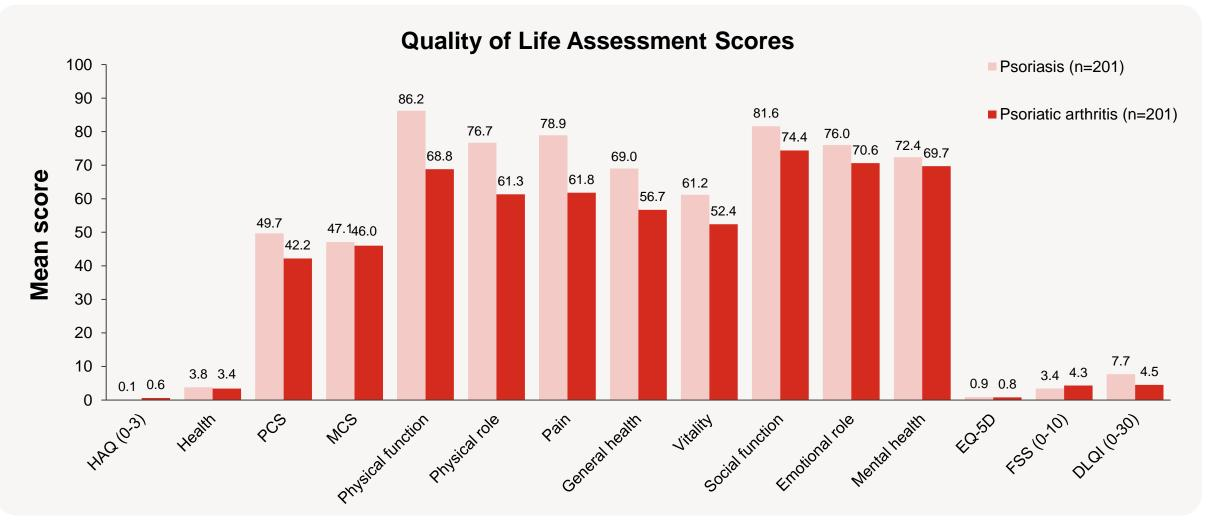


IL=Interleukin; NO=Nitric Oxide; PI3K=Phosphoinositol-3-Kinase; PKB=Protein Kinase B; TNF=Tumor Necrosis Factor.

^{1.} Orlando G, et al. Front Immunol. 2022;13:868277. 2. Arican O, et al. Mediators Inflamm. 2005. 2005(5):273-9. 3. Boehncke WH, et al. Exp Dermatol. 2011;20(4):303-307. 4. Mercurio L, et al. Front Med (Lausanne). 2021;8:665647.

Patients With PsA Report Lower QoL Than Patients With Psoriasis

Longitudinal Observational Cohort Study (Results from HAQ, SF-36, EQ-5D, FSS, and DLQI assessments)



DLQI=The Dermatology Life Quality Index; EQ-5D=The EuroQoL 5 Domains; FSS=Fatigue Severity Scale; MCS=Mental Component Score; PCS=Physical Component Score; PsA=Psoriatic Arthritis; QoL=Quality of Life; SF-36=Medical Outcome Study 36-item Short Form Health Survey.

Rosen CF. et al. *Rheumatology (Oxford)*, 2012;51(3):571-576.

Physical, Psychological, and Social Impact of PsA

Percentage of patients reporting common, moderate/major impacts of PsA^a

Physical impact of PsA

- Physical activity (78%)
- Ability to perform certain activities (76%)
- Work productivity (62%)
- Stopping from certain sports/ recreational activities (56%)
- Permanent disability (12%)

Psychological impact of PsA

- Emotional/mental wellbeing (69%)
- Romantic relationships/ intimacy (56%)
- Relationships with family and friends (44%)

Impact of PsA on work



- Career path (57%)
- Having to take a sick day (49%)
- Decreased productivity (42%)
- Having to take medical leave (34%)
- Quitting or being let go from a job (13%)
- Switching jobs (12%)

Social impact of PsA



- Emotional distress (58%)
- Ceased participation in social activities (45%)
- Social shame or disapproval (32%)

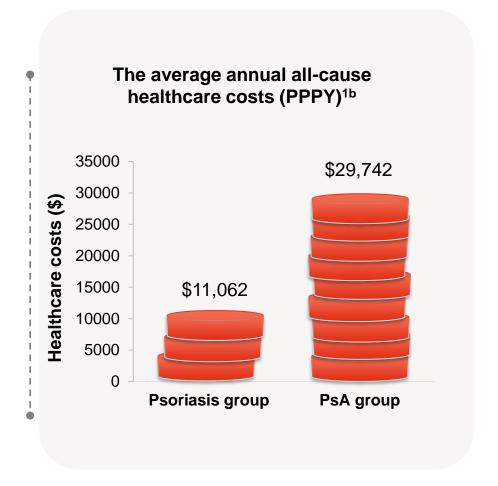
Coates LC, et al. Health Qual Life Outcomes. 2020;18(1):173.

^aBased on an online patient-based global survey of 1286 PsA patients from 8 countries (Australia, Brazil, Canada, France, Spain, Taiwan, the UK, and the US). PsA=Psoriatic Arthritis.

Economic Impacts of PsA

Direct and Indirect Costs (A Retrospective Study of Claims Data from 2009 to 2020)


- In the USA, annual estimated total cost (direct and indirect) of psoriasis is \$11.25 billion and ~60% of it is attributed to direct costs¹
- The average annual drug costs for the psoriasis and PsA groups were \$11,814 and \$49,211 per patient, respectively¹
- Generally, about half (54-63%) of PsA patients are employed²
- Almost one-third claim some form of disability²
- Indirect costs (disability and loss of productivity^a) account for 52-72% of total costs associated with PsA²



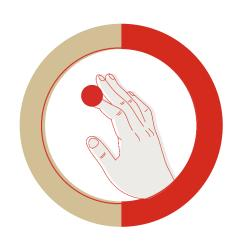
^aLoss of productivity due to disease when present at work. ^bBased on a retrospective study of claims data (USA) from 2009 to 2020. PsA=Psoriatic Arthritis; PPPY=Per Patient Per Follow-up Year.

^{1.} Merola JF, et al. Clin Rheumatol. 2021;40(10):4061-4070. 2. Lee S, et al. P T. 2010;35:680-689.

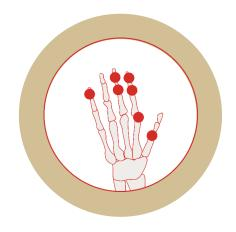
Delayed Diagnosis of Psoriatic Arthritis Can Worsen Outcomes



30% of patients with PsO will develop PsA¹



~50% of patients
with PsO will have nail
involvement²



A delay in diagnosis of PsA >6 months can lead to worse long-term function, irreversible joint damage and lower treatment response^{3,4}

HCPs in a dermatology clinic are in a unique position to recognize those at risk of PsA transition and act with early intervention that may attenuate or potentially prevent the development of joint damage⁵

HCP=Healthcare Professional; PsA=Psoriatic Arthritis; PsO=Psoriasis.

^{1.} Ritchlin CT, et al. N Engl J Med. 2017;376(10):957-970. Erratum in: N Engl J Med. 2017;376(21):2097. 2. Egeberg A, et al. BMC Dermatol. 2020;20(1):3. 3. Scher JU, et al. Nat Rev Rheumatol. 2019;15(3):153-166.

^{4.} van der Heijde D, et al. Arthritis Res Ther. 2020;22(1):18. 5. McHugh NJ. J Rheumatol Suppl. 2015;93:10-13.



Patients With Psoriasis or Psoriatic Arthritis Want Reduced Symptoms and a Better Quality of Life



Psoriasis Ps

Achieving and maintaining clear skin¹

Reduced itch1

Reduced skin flaking¹

Reduced flares/episodes¹

Psoriatic Arthritis

Reduced joint pain²

Reduced stiffness²

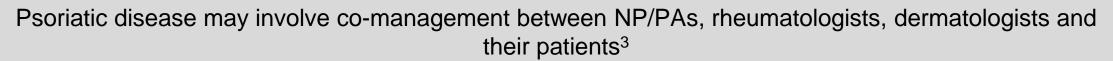
Better function²

Reduced fatigue²

Prevent further joint damage²

(a) Improved quality of life² (b) Reduced pain²

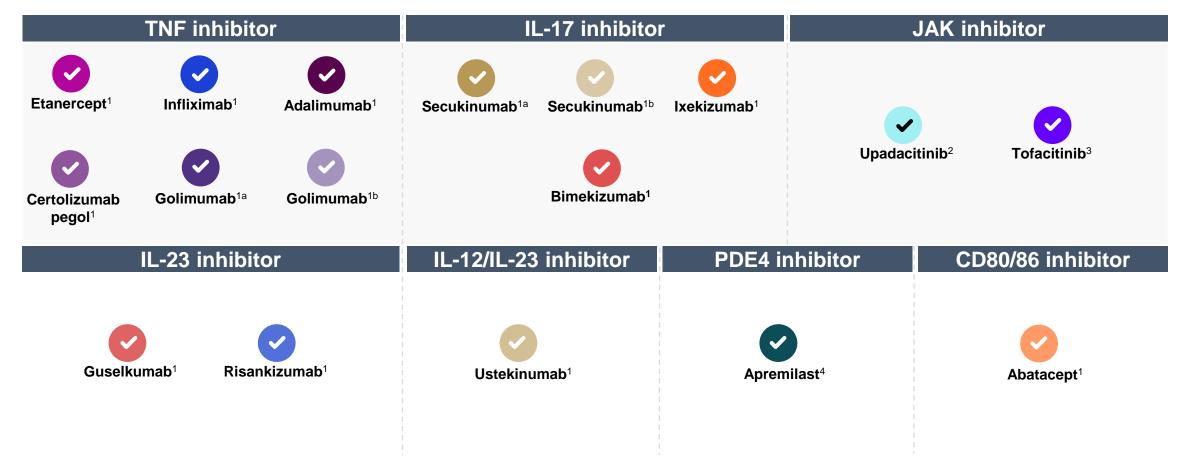
(c) Minimum use of medications²



NP=Nurse Practitioner; PA=Physician Assistant.

1. Armstrong A, et al. Adv Ther. 2022;39(6):2657-2667. 2. Lim I, et al. Rheumatol Ther. 2021;8(2):761-774. 3. Chatterjee M, et al. Indian J Dermatol. 2022;67(4):479.

Current FDA-approved Treatment Options for PsA



^aPatients take themselves as an injection under the skin. ^bGiven in a doctor's office as an intravenous infusion.

CD=Cluster of Differentiation; FDA=Food and Drug Administration; IL=Interleukin; JAK=Janus Kinase; PDE4=Phosphodiesterase-4; PsA=Psoriatic Arthritis; TNF=Tumor Necrosis Factor.

^{1.} https://www.psoriasis.org/current-biologics-on-the-market/ (Accessed September 2023). 2. https://www.rxabbvie.com/pdf/rinvoq_pi.pdf (Accessed September 2023). 3. https://labeling.pfizer.com/ShowLabeling.aspx?id=959 (Accessed September 2023). 4. https://www.pi.amgen.com/-/media/Project/Amgen/Repository/pi-amgen-com/Otezla/otezla_pi_english.pdf (Accessed September 2023).

Treatment Principles: GRAPPA, EULAR, ACR



Treatment Principles

Each clinical domain of PsA should be managed¹⁻⁵

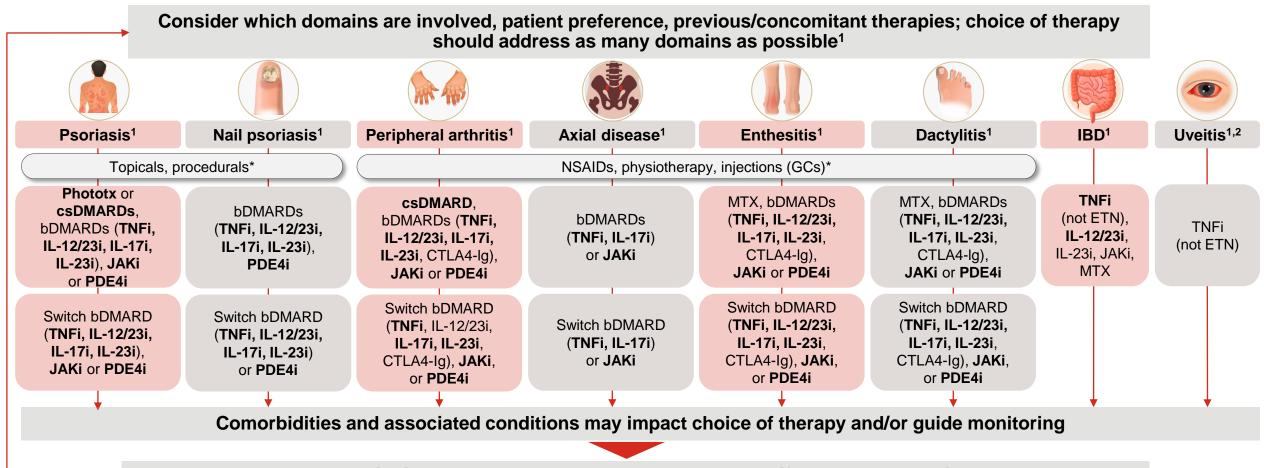
- Potential treatment targets include remission or low level of disease activity, though exact targets are not agreed on (eg, MDA [GRAPPA] or remission/LDA [EULAR])^{3,6,7}
- In managing patients with PsA, consideration should be given to^{3,6,7}:
 - Each musculoskeletal manifestation, with treatment decisions made accordingly
 - Non-musculoskeletal manifestations (skin, eye, gastrointestinal tract);
 comorbidities should also be considered

ACR=American College of Rheumatology; EULAR=European Alliance of Associations for Rheumatology; GRAPPA=Group for Research and Assessment of Psoriasis and Psoriatic Arthritis; LDA=Low Disease Activity; MDA=Minimal Disease Activity; PsA=Psoriatic Arthritis.

^{1.} Coates LC, et al. Arthritis Rheumatol. 2016;68:1060-1071. 2. Coates LC, et al. Arthritis Rheumatol. 2018;70:345-355. 3. Gossec L, et al. Ann Rheum Dis. 2020;79:700-712. 4. Singh JA, et al. Arthritis Rheumatol. 2019;71:5-32.

^{5.} Smolen JS, et al. Ann Rheum Dis. 2018;77:3-17. 6. Coates LC, et al. Nat Rev Rheumatol. 2022;18(8):465-479. 7. Coates L, Gossec L. Joint Bone Spine. 2023;90(1):105469.

GRAPPA 2021 Treatment Recommendations



Treat, periodically re-evaluate treatment goals and modify therapy as required

^{*}Conditional recommendation based on data from abstracts only. GRAPPA 2021 treatment schema adopted and recreated from Coates LC, et al. *Nat Rev Rheumatol.* 2021;18(8):465-479.

Note: The order of the products in the boxes is sorted by mechanism of action and does not reflect guidance on relative efficacy or suggested usage. Bold text indicates a strong recommendation, standard text a conditional recommendation. bDMARD=biologic Disease-Modifying Anti-Rheumatic Drug; CTLA4-Ig=Cytotoxic T-Lymphocyte Associated Protein 4; csDMARD=conventional synthetic Disease-Modifying Anti-Rheumatic Drug; GC=Glucocorticoid; GRAPPA=Group for Research and Assessment of Psoriasis and Psoriatic Arthritis; JAKi=Janus Kinase Inhibitor; MTX=Methotrexate; PDE4i=Phosphodiesterase 4 Inhibitor; TNFi=Tumor Necrosis Factor Inhibitor.

1. Coates LC, et al. *Nat Rev Rheumatol.* 2022;18(8):465-479. 2. Jadon DR, et al. *J Rheumatol.* 2023;50(3):438-450.

A Graduated Treatment Approach

2023 EULAR Recommendations For PsA

Symptomatic treatment	NSAIDs +/- local glucocorticoid injections ^a		
csDMARD	Polyarthritis: Initiate rapidly, MTX preferred in patients with clinically relevant skin involvement	Mono/oligoarthritis: Consider when poor prognostic factors are present (e.g., structural damage, high ESR/CRP, dactylitis, nail involvement)	Enthesitis or predominantly axial disease: No recommendation
bDMARD	TNFi, IL-17i, IL-12/23i, or IL-23i ^{b,c} Clinically relevant skin involvement: IL-17i, IL-12/23i, or IL-23i Predominantly axial disease: IL-17i or TNFi		
Other agents	bDMARD failure or not appropriate, JAKi ^d may be considered, taking safety considerations into account PDE4i: Treatment of mild disease if bDMARDs/JAKi are not appropriate		
Switching	Switche to another bDMARD (TNFi, IL-17i, IL-12/23i, IL-23i, CTLA4i) or JAKid		
Tapering	In patients in sustained remission, tapering of DMARDs may be considered		

aNo glucocorticoids for axial disease. bFor peripheral arthritis with relevant skin involvement following an inadequate response to ≥1 csDMARD, an IL-17i, IL-12/23i, or IL-23i may be preferred. Consider using PDE4i in mild disease if bDMARD and JAKi is inappropriate. For JAK-inhibitors, caution is needed for patients aged ≥65 years, current or past long-time smokers, with a history of ASCVD or other CV risk factors or with other malignancy risk factors; with known risk factors for VTE. In patients who fail to respond adequately to or are intolerant of a bDMARD.

Note: Abbreviations are available in speaker notes.

Gossec L, et al. *Ann Rheum Dis.* 2024;83(6):706-719.

Guideline Recommendations on Structural Damage/ Radiographic Progression in PsA



GRAPPA 2021¹

- Principles:
 - Ultimate goal of therapy includes: To optimize functional status, improve quality of life and wellbeing, and prevent structural damage to the greatest extent possible
 - The impact of disease on pain, function, quality of life, and structural damage should be examined
 - Treatment choices may be affected by various factors, including disease activity, structural damage, comorbid conditions, and previous therapies



ACR/NPF 2018²

Structural damage/radiographic progression not mentioned



EULAR 2023^{3,4}

- Overarching principles include: The primary goal of treating patients with psoriatic arthritis is to maximise health-related quality of life, through control of symptoms, **prevention of structural damage**, normalisation of function and social participation; abrogation of inflammation is an important component to achieve these goals
- Recommendation 5: In patients with monoarthritis or oligoarthritis, particularly with poor prognostic factors such as **structural damage**, high erythrocyte sedimentation rate/CRP, dactylitis or nail involvement, a csDMARD should be considered
- Research agenda:
 - Defining prognostic factors related to risk of progressive disease, structural damage and bad functional outcome in early (and established) PsA
 - Defining the relationship between inflammation and structural damage in PsA
 - Structural data for apremilast

ACR=American College of Rheumatology; CRP=C-Reactive Protein; csDMARD=Conventional Synthetic Disease-Modifying Antirheumatic Drug; NPF=National Psoriasis Foundation; PsA=Psoriatic Arthritis.

1. Coates LC, et al. *Nat Rev Rheumatol.* 2022;18(8):465-479. 2. Singh JA, el. *Arthritis Rheumatol.* 2019;71(1):5-32. 3. Gossec L, et al. *Ann Rheum Dis.* 2020;79(6):700-712. 4. Coates L, Gossec L. *Joint Bone Spine.* 2023;90(1):105469.

Large Proportion of Patients With PsA Fail to Meet Optimal Disease Outcome Goals

Based on MDA index, ~75% of PsA patients do not achieve minimal disease activity¹

Based on cDAPSA, ~80% of PsA patients do not achieve remission¹

Challenges in the management of PsA disease

No definitive diagnostic tests³

No consensus on preferred disease activity measures²

Patient and clinician discordance on most important disease outcomes⁴

cDAPSA=Clinical Disease Activity Index for Psoriatic Arthritis; MDA=Minimal Disease Activity; PsA=Psoriatic Arthritis.

^{1.} Smolen JS, et al. Ann Rheum Dis. 2021;80(11):1419-1428. 2. Ogdie A, et al. Arthritis Care Res (Hoboken). 2020;72(Suppl 10):82-109. 3. FitzGerald O, et al. Nat Rev Dis Primers. 2021;7(1):59.

^{4.} Richette P, et al. Ann Rheum Dis. 2022. POS0309. DOI:10.1136/annrheumdis-2022-eular.1355.

Tight Control of Disease Activity Improves Long-Term Joint Damage and Related Outcomes



Tight control of disease activity across multiple domains of PsA improves clinical outcomes and QoL¹



Benefits were demonstrated across articular, skin, and patient-reported outcomes



In the Corrona study, only **~1 in 4 patients** treated with
biologics (>96% TNFi at baseline)
achieved MDA²



In the DANBIO registry, **~50% of patients** who received TNFi as an initial treatment achieved a clinical response within 6 months^{a,3}

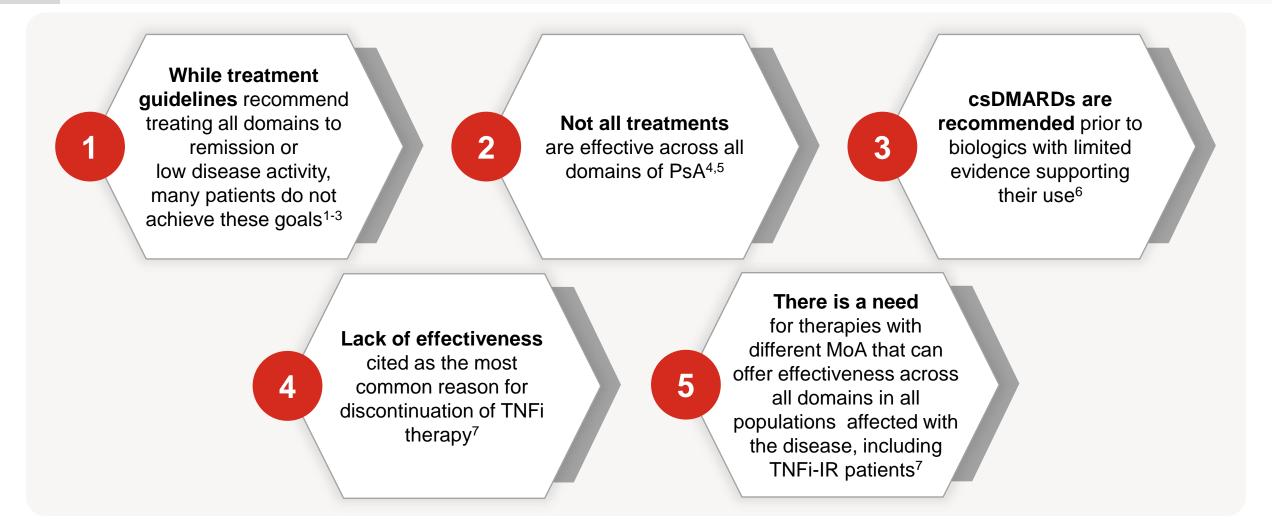


Despite the availability of treat-to-target strategies, many patients may be undertreated⁴

^aData from the DANBIO registry reports an ACR50 or EULAR good response within 6 months.

ACR50=American College of Rheumatology 50; EULAR=European Alliance of Associations for Rheumatology; MDA=Minimal Disease Activity; PsA=Psoriatic Arthritis; QoL=Quality of Life; TNFi=Tumor Necrosis Factor Inhibitor. 1. Coates LC, et al. *Lancet*. 2015;386:2489-2498. 2. Mease PJ, et al. *RMD Open*. 2018;4:e000638. 3. Glintborg B, et al. *Arthritis Rheum*. 2011;63:382-390. 4. Dures E, et al. *RMD Open*. 2020;6(1):e001083.

Unmet Treatment Needs



csDMARD=Conventional Synthetic Disease-Modifying Antirheumatic Drug; MoA=Mechanism of Action; PsA=Psoriatic Arthritis; TNFi=Tumor Necrosis Factor inhibitor; TNFi-IR=Tumor Necrosis Factor Inhibitor Inadequate Responder.

1. Coates LC, et al. *Arthritis Rheumatol*. 2018;70:345-355. 2. Coates LC, et al. *J Rheumatol*. 2019;46:38-42. 3. Gossec L, et al. *J Rheumatol*. 2018;45:6-13. 4. Mease P. Clin Exp Rheumatol. 2015;33(5 Suppl 93):S104-S108.

5. Smolen JS, et al. *Ann Rheum Dis*. 2018;77:3-17. 6. Jacobs ME, et al. *Rheumatology (Oxford)*. 2021;60(2):780-784. 7. Mease PJ, *RMD Open*. 2019;5:e000880.

Conclusions

The burden of PsA can negatively impact patients' wellbeing across all disease domains

PsA is associated with functional impairment and lower QoL, as well as a number of medical comorbidities



Patients with PsA reported to have greater healthcare costs than patients with psoriasis

Tight control of disease activity across multiple domains of PsA improves clinical outcomes and QoL

Most recommendations promote an escalation strategy starting with NSAIDs>DMARDs> biologics but in some cases (eg, severe axial disease or enthesitis) immediate treatment with biologics may be warranted

Treatment principles suggest each clinical domain of PsA should be managed

DMARDs=Disease-Modifying Antirheumatic Drugs; NSAIDs=Nonsteroidal Anti-Inflammatory Drugs; PsA=Psoriatic Arthritis; QoL=Quality of Life.

US Medical Education

For additional resources on psoriatic arthritis- scan the code







Prescribing Information

Please scan the QR code to access the relevant prescribing information

































^aPatients take themselves as an injection under the skin. ^bGiven in a doctor's office as an intravenous infusion.